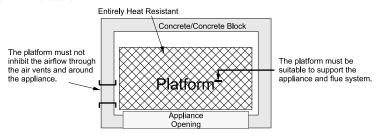


Platform Construction

The fire must be securely fastened to the platform using the fixing points on the base of the appliance. Please see the Installation Manual for more details.



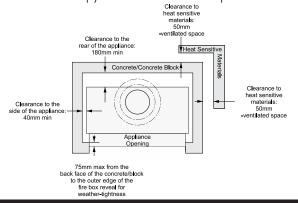
Cavity Construction

Minimum Cavity Dimensions (mm):

When the appliance forms part of a building, or is installed attached to the building, then the entire appliance must be fully enclosed in concrete material (concrete block and/or poured concrete) of 140mm thickness or greater.

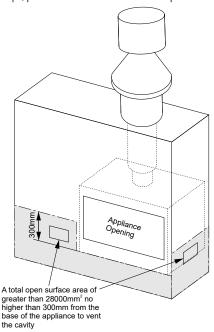
Cladding over the concrete cavity can consist of any heat resistant material.

When the appliance is installed in a remote, freestanding structure that is not attached to or encompassed within the envelope of the building and is at least 2000mm from any combustible material in any direction, then the enclosure may be constructed from any heat resistant material. If any combustible material is within 2000mm of the fire in any direction, then the enclosure **must** comply with the concrete structure specified above.



Venting Requirements

The air vent(s) can be any size or shape, provided that the total combined open surface area is at least 28000mm².



Flue Information

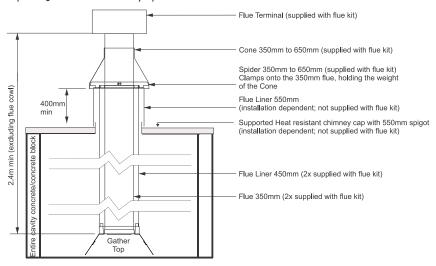
Flue Configuration

The flue must be installed in accordance with AS/NZS 2918 and the manufacturer's specifications.

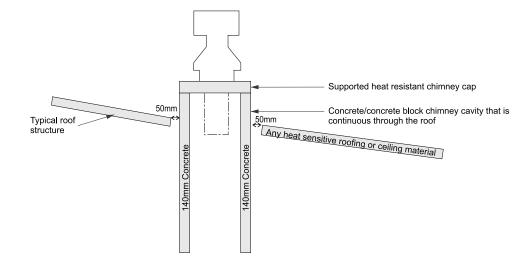
The flue system requires the use of a 350mm flue, 450mm flue liner, 550mm flue liner above the flashing, a 350mm to 650mm cone, and a flue terminal. It is recommended to use a minimum of 2.4m of flue.

Flashing Detail

Note: The flashing must consist entirely of heat resistant materials.



Flueing Through a Roof



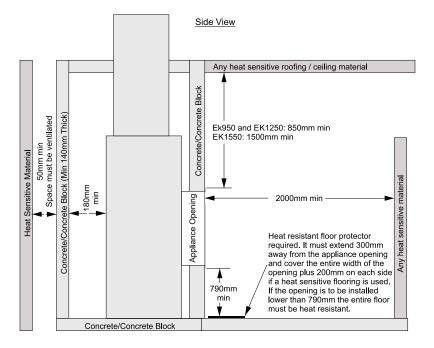
Clearances

Chassis and Flue Clearance

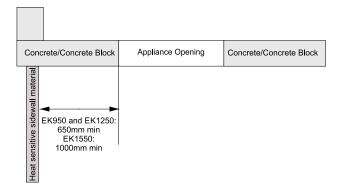
This appliance is designed for outdoor use ONLY.

A 50mm clearance must be maintained from the concrete enclosure to combustible materials. Any combustibles in front of the fire need to be no less than 2000mm from the opening of the fire and 650mm to each side. It is recommended to install the fire with the opening 790mm above the floor.

Do not install a TV above this fire under any circumstances.



Top View



630471_2 EK1250 Builders and Architects Sheet